Journal of Organometallic Chemistry, 408 (1991) 297-304 Elsevier Sequoia S.A., Lausanne JOM 21558

# Homogeneous catalytic hydrosilylation of the C=C double bond in the presence of transition metal catalysts

Rita Skoda-Földes, László Kollár and Bálint Heil

Department of Organic Chemistry, University of Veszprém PO Box 158, H-8200 Veszprém, (Hungary) (Received October 29th, 1990)

#### Abstract

Hydrosilylation of unsaturated esters and other vinyl- and vinylidene type olefins has been carried out with  $PtCl_2(PhCN)_2$ ,  $RhCl(PPh_3)_3$  and platinum-phosphine catalysts. With  $PtCl_2(PhCN)_2$  and platinum(0)-phosphine complexes as catalysts the hydrosilylation of methyl methacrylate gave the linear product 2a, whereas in the  $RhCl(PPh_3)$ -catalyzed reaction the silyl ketene acetal derivative 4a was formed selectively. In the reactions of other esters and unsaturated hydrocarbons the main product is highly dependent on the structure of the substrate, but the catalyst used is also very important. With unsaturated hydrocarbons the selectivity is rather poor, but in the case of 1-vinyl-2-pyrrolidinone the linear- (9e) and the branched hydrosilylated derivative (10e) are formed in high yields depending on the catalyst used. The platinum(II)-phosphine complexes are inactive in the absence of air, but some platinum(0)-phosphine catalysts are also effective under argon in the hydrosilylation of methyl methacrylate.

### Introduction

We previously described the hydrosilylation of methyl methacrylate with  $Et_3SiH$ and  $Ph_3SiH$  in the presence of platinum catalysts [1]. The activities of these catalysts were found to depend strongly on the metal/ligand ratio.  $PtCl_2(PPh_3)_2$  and complexes of chelating phosphines were inactive.

We present here the results of a study of the hydrosilylation of methyl methacrylate with various hydrosilanes ( $Et_3SiH$ ,  $Ph_3SiH$ ,  $Me_2ClSiH$ ,  $Cl_3SiH$ ) in the presence of platinum and rhodium catalysts. Some other olefins were also investigated, and the effects on the catalytic activity and regioselectivity of substituents in the olefins determined.

### **Results and discussion**

#### Hydrosilylation of methyl methacrylate with various hydrosilanes

The hydrosilylation of methyl methacrylate catalysed by  $PtCl_2(PhCN)_2$  with various monohydrosilanes gave several products (Scheme 1, Table 1). The main product was the linear derivative 2a but the hydrogenated compound 6a was also

Silane	Catalyst	Reaction temp. (°C)	Reaction time (h)	Conv. <sup>c</sup> (%)	Product distribution (%) d					
					2a	3a	<b>4</b> a	5a	<b>6</b> a	7a
Et <sub>3</sub> SiH	PtCl <sub>2</sub> (PhCN) <sub>2</sub> <sup>a</sup>	25	24	89	93		_	_	6	1
	$RhCl(PPh_3)_3^{\tilde{b}}$	25	24	97	_		92	7	1	-
Ph₃SiH	PtCl <sub>2</sub> (PhCN) <sub>2</sub> <sup>a</sup>	25	96	95	99	-	-		1	-
	$RhCl(PPh_3)_3^{\tilde{b}}$	25	96	99	~~		100	~	-	
Me <sub>2</sub> ClSiH	PtCl <sub>2</sub> (PhCN) <sub>2</sub> "	25	24	54	45 °	19 °	17 °	-	19	
	$RhCl(PPh_{1})_{3}^{b}$	110	10	45	-		70		30	
Cl <sub>3</sub> SiH	PtCl <sub>2</sub> (PhCN) <sub>2</sub> <sup>a</sup>	60	38	57	75	-	-	_	25	-
-	$RhCl(PPh_3)_3^{\overline{b}}$	60	38							

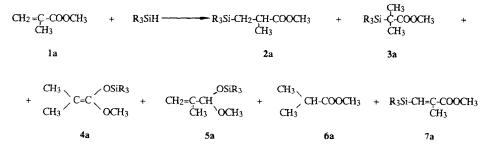
Hydrosilvlation of methyl methacrylate with various hydrosilanes

<sup>*a*</sup> Reaction conditions: 0.0036 mmol catalyst, 1.4 mmol substrate, 1.6 mmol hydrosilane, solvent: CHCl<sub>3</sub>, under argon atmosphere. <sup>*b*</sup> Reaction conditions: 0.0017 mmol catalyst, 1.4 mmol substrate, 1.6 mmol hydrosilane, solvent: toluene, under argon atmosphere. <sup>*c*</sup> Mol reacted substrate/mol initial substrate  $\times$  100. <sup>*d*</sup> Mol product/mol reacted substrate  $\times$  100. <sup>*e*</sup> Dimethyl-hydrosilyl derivative.

formed in each case and a small amount of the unsaturated product 7a was observed with Et<sub>3</sub>SiH. As it is well-known [2], in the presence of RhCl(PPh<sub>3</sub>)<sub>3</sub> 1,4- and 1,2-addition of Et<sub>3</sub>SiH takes place. In the case of Ph<sub>3</sub>SiH and Me<sub>2</sub>ClSiH, the 1,4-addition product 4a was mainly formed, but with the latter hydride the hydrogenated derivative 6a was also detected. The fact that Me<sub>2</sub>ClSiH gives not only the dimethyl-chlorosilyl- but also the dimethyl-hydrosilyl derivative brings to mind the similar outcome of Ni-catalyzed hydrosilylation reactions with this hydride [3]. The results can be explained in terms of the disproportionation of Me<sub>2</sub>ClSiH to Me<sub>2</sub>SiCl<sub>2</sub> and Me<sub>2</sub>SiH<sub>2</sub> in the coordination sphere of the metal; the Me<sub>2</sub>SiCl<sub>2</sub> formed during the reaction was detected by GLC-MS. The selectivity in this case is rather poor, but neither change of solvent nor increase in the temperature changes it very much (Table 2).

It should be mentioned that the 1,4-addition product 4a is rather unstable, and in the presence of air it decomposes within a few days.

When  $Ph_2SiH_2$  was used, mainly  $Ph_2HSiSiHPh_2$  and other organosilanes were formed, and only traces of hydrosilylation products were detected.



298

Table 1

Solvent	Reaction	Reaction time (h)	Conv. <sup>b</sup> (%)	Product distribution (%) <sup>c</sup>			
	temp. (°C)			<b>2a</b> <sup>d</sup>	<b>3a</b> <sup>d</sup>	<b>4a</b> <sup>d</sup>	6a
Chloroform	25	24	54	45	19	17	19
Chloroform	65	3	51	48	21	12	19
Benzene	65	3	51	52	10	38	-
Toluene	65	3	51	51	9	40	

 Table 2

 Hydrosilylation of methyl methacrylate with Me<sub>2</sub>ClSiH<sup>a</sup>

Table 3

<sup>a</sup> Reaction conditions: 0.0036 mmol catalyst, 1.4 mmol substrate, 1.6 mmol Me<sub>2</sub>ClSiH under argon atmosphere. <sup>b</sup> Mol reacted substrate/mol initial substrate  $\times$  100. <sup>c</sup> Mol product/mol reacted substrate  $\times$  100. <sup>d</sup> Dimethyl-hydrosilyl derivative.

Hydrosilylation of methyl methacrylate with  $Et_3SiH$  in the presence of platinum-phosphine catalysts

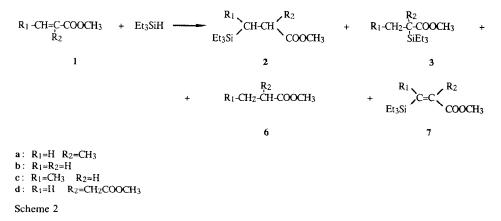
No conversion was observed with the  $Pt^{II}$ -phosphine catalysts  $(PtCl_2(PPh_3)_2, PtCl_2(diop))$ , and  $PtCl_2(dppb))$  in the hydrosilylation of methyl methacrylate when the reaction was carried out in argon atmosphere. In the presence of a small amount of oxygen reaction began, but stopped after some hours, and additional oxygen was needed to restart it. When the reaction was carried out with exposure to air the conversion was about 50% after 7 hours, but some polysiloxanes were also formed and no Et\_3SiH remained in the reaction mixture.

We monitored the reaction by <sup>31</sup>P-NMR spectroscopy and observed the formation of trans-PtHCl(PPh<sub>3</sub>)<sub>2</sub> in the reaction of PtCl<sub>2</sub>(PPh<sub>3</sub>)<sub>2</sub> and Et<sub>3</sub>SiH under argon at 110 °C after a few minutes. There was no further change in the composition of the mixture after several hours heating. In the presence of oxygen immediate formation of OPPh<sub>3</sub> but no other phosphine-containing platinum complexes except for PtHCl(PPh<sub>3</sub>)<sub>2</sub> could be detected. This observation and the fact that in the absence of silane the decomposition of the catalyst and precipitation of Pt metal was observed, seems to support the view that the active catalyst contains no phosphine ligands.

Catalyst	Reaction	Reaction time (h)	Conv. <sup>b</sup> (%)	Product distribution (%) <sup>c</sup>			
	temp. (°C)			<b>2a</b>	<b>4a</b>	6a	
Pt(PPh <sub>3</sub> ) <sub>4</sub>	75	16	48	89	-	11	
Pt(dppb) <sub>2</sub>	90	22	62	88	-	12	
Pt(dppb) <sub>2</sub> Pt(dppb) <sub>2</sub> <sup>d</sup>	90	16	60	81	-	19	
Pt(O <sub>2</sub> )(dppb)	90	16	64	84	-	16	
Pt(diop) <sub>2</sub>	90	16	_	-	-	-	
$Pt(diop)_2^d$	90	16	30	69	18	13	

Hydrosilylation of methyl methacrylate with Et<sub>3</sub>SiH in the presence of platinum(0)-phosphine catalysts <sup>a</sup>

"Reaction conditions: 0.0036 mmol catalyst, 1.4 mmol substrate, 1.6 mmol  $Et_3SiH$  in toluene. <sup>b</sup> Mol reacted substrate/mol initial substrate. <sup>c</sup> Mol product/mol reacted substrate. <sup>d</sup> 0.04 mmol oxygen was added.



Although some  $Pt^0$ -phosphine complexes are active catalysts (Table 3) even when oxygen is absent, its presence generally accelerates the hydrosilylation, and with DIOP as ligand its presence is necessary for the reaction. No optical induction was observed in this latter case. The selectivity is similar to that for the  $PtCl_2(PhCN)_2$  catalyzed reactions, but the amount of the hydrogenated derivative **6a** is higher when phosphines are present.

### Hydrosilylation of other unsaturated esters in the presence of $PtCl_2(PhCN)_2$

Hydrosilylation of unsaturated esters with rhodium catalysts is well documented [2,4]. In almost every case the 1,4- and 1,2-addition products were obtained. In the present study we investigated the platinum-catalyzed hydrosilylation of methyl acrylate, dimethyl itaconate, and methyl crotonate, and compared the results with those for methyl methacrylate (Scheme 2, Table 4).

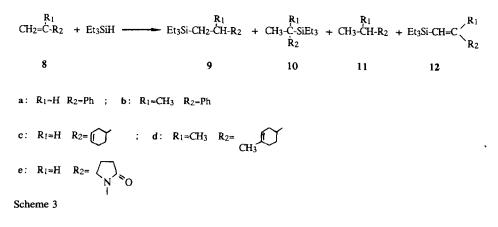
Using dimethyl itaconate 1d as substrate the selectivity is similar to that for methyl methacrylate 1a but the reaction is faster. At lower temperature the branched isomer 3b is favoured, but at higher temperature the linear hydrosilylation product

Substrate	Reaction temp. (°C)	Reaction time (h)	Conv. <sup>b</sup> (%)	Product distribution (%) <sup>c</sup>				
				2	3	6	7	
1a	65	8	42	92	-	8	-	
16	30	2	85	7	80	-	13	
	65	2	85	27	57	4	12	
	90	2	82	54	26	8	12	
lc	65	10	-	-	-	-	-	
1d	65	8	73	<b>9</b> 0	-	10	_	

Hydrosilylation of unsaturated esters with Et<sub>3</sub>SiH in the presence of PtCl<sub>2</sub>(PhCN)<sub>2</sub><sup>a</sup>

<sup>*a*</sup> Reaction conditions: 0.0036 mmol catalyst, 1.4 mmol substrate, 1.6 mmol Et<sub>3</sub>SiH in toluene under argon atmosphere. <sup>*b*</sup> Mol reacted substrate/mol initial substrate. <sup>*c*</sup> Mol product/mol reacted substrate.

Table 4



2b predominates in hydrosilylation of the methyl acrylate 1b; the increase in the temperature also results in formation of the hydrogenated product 6b.

No reaction occurred with methyl crotonate 1c even when the reaction mixture was kept at  $65^{\circ}$ C for 10 h.

#### Hydrosilylation of vinyl- and vinylidene-type olefins

Table 5

Hydrosilylation of styrene and  $\alpha$ -methyl-styrene in the presence of PtCl<sub>2</sub> [1,5] and rhodium catalysts [6] has been described. Here we report our results of a study

Substrate	Catalyst	Reaction time (h)	Conv. <sup>d</sup> (%)	Product distribution (%) "				
				9	10	11	12	
8a	PtCl <sub>2</sub> (PhCN) <sub>2</sub> <sup>a</sup>	16	10	69	3	6	22	
	PtCl <sub>2</sub> <sup>b</sup>	4	<del>9</del> 8	76	2	11	11	
	RhCl(PPh <sub>3</sub> ) <sub>3</sub> <sup>c</sup>	2	71	23	10	40	27	
8b	PtCl <sub>2</sub> (PhCN) <sub>2</sub> <sup>a</sup>	16	-	_	-	-	_	
	PtCl <sub>2</sub> <sup>b</sup>	96	4	100	-	-	-	
	RhCl(PPh <sub>3</sub> ) <sub>3</sub> <sup>c</sup>	16	-	-	-	_	-	
8c	PtCl <sub>2</sub> (PhCN) <sub>2</sub> <sup>a</sup>	3	52	40	-	60	-	
	PtCl <sub>2</sub> <sup>b</sup>	4	75	75	-	25	-	
	RhCl(PPh <sub>3</sub> ) <sub>3</sub> '	3	44	19	-	42	39	
8d	PtCl <sub>2</sub> (PhCN) <sub>2</sub> "	16	_	-	-	_	-	
	PtCl <sub>2</sub> <sup>b</sup>	96	-	-	-	-		
8e	PtCl <sub>2</sub> (PhCN) <sub>2</sub> <sup>a</sup>	10	31	100	-	_	-	
	PtCl <sub>2</sub> <sup>b</sup>	24	3	100	-	-	-	
	RhCl(PPh <sub>3</sub> ) <sub>3</sub> <sup>c</sup>	10	97	8	92	-	-	

Hydrosilylation of olefins with Et<sub>3</sub>SiH in the presence of PtCl<sub>2</sub>(PhCN)<sub>2</sub>, PtCl<sub>2</sub> and RhCl(PPh<sub>3</sub>)<sub>3</sub>

<sup>a</sup> 0.0036 mmol catalyst, 1.4 mmol substrate, 1.6 mmol Et<sub>3</sub>SiH, in toluene at 65°C under argon. <sup>b</sup> 0.01 mmol catalyst, 5 mmol substrate, 5.8 mmol Et<sub>3</sub>SiH, without solvent at room temperature under argon. <sup>c</sup> 0.0017 mmol catalyst, 1.4 mmol substrate, 1.6 mmol Et<sub>3</sub>SiH, in toluene at 65°C under argon. <sup>d</sup> Mol reacted substrate/mol initial substrate. <sup>c</sup> Mol product/mol reacted substrate.

on hydrosilylation of some vinyl- and vinylidene-type olefins with  $PtCl_2$ ,  $PtCl_2(PhCN)_2$  and  $RhCl(PPh_3)_3$  catalysts (Scheme 3, Table 5).

The vinylidene-type olefins:  $\alpha$ -methyl-styrene **8b** and limonene **8d** virtually undergo no hydrosilylation under these conditions. The high reactivity of methyl methacrylate (Table 1,4 [1]) may be due to the effect of the carboxyl group. The selectivity is also poorer with these substrates except for 1-vinyl-2-pyrrolidinone **8e**, with which PtCl<sub>2</sub>(PhCN)<sub>2</sub> gives the linear **9e** whereas RhCl(PPh<sub>3</sub>)<sub>3</sub> gives the branched hydrosilylated derivative **10e**. With PtCl<sub>2</sub> the degree of conversion is very low, even though the precursor dissolves readily in 1-vinyl-2-pyrrolidinone (as in styrene [5]); probably coordination of the amido-group to the metal gives a relatively stable complex of low reactivity.

### Experimental

### Reagents

 $PtCl_2(PhCN)_2$  and  $Pt(PPh_3)_4$  were prepared as described previously [7,8].  $Pt(dppb)_2$  (dppb: 1,4-bis-diphenylphosphino-butane) and  $Pt(diop)_2$  (diop: isopropylidene-2,3-dihydroxy-1,4-bis-diphenylphosphinobutane) were prepared by the method described for  $Pt[CH_3C(CH_2PPh_2)_3]PR_3$  [9].  $RhCl(PPh_3)_3$  was purchased from Aldrich.  $Pt(O_2)(dppb)$  was made by dissolving  $Pt(dppb)_2$  in benzene in the presence of oxygen and filtering the white powder obtained.

Solvents were dried and distilled under argon, substrates were freshly distilled before use.

The <sup>1</sup>H-NMR spectra were recorded in CDCl<sub>3</sub> with TMS as internal standard on a Tesla BS 487C spectrometer at 80 mHz, <sup>13</sup>C-NMR spectra at 20.1 MHz and <sup>31</sup>P-NMR spectra at 32.2 MHz on a Varian CFT-20 spectrometer. Mass spectra were recorded with a JEOLCO MS 01 SG-2 spectrometer at 75 eV. GLC analyses were carried out on a Hewlett-Packard 5830A gas chromatograph fitted with a column coated with OV-1.

### A typical hydrosilylation experiment

The catalyst was dissolved in the solvent (or in the absence of solvent in the substrate) under argon in a Schlenk-tube. The substrate, the hydrosilane, and if necessary oxygen (10 molar proportions relative to the catalyst) were added. The mixture was heated at the chosen temperature and the progress of the reaction monitored by GC.

## Preparation of samples for <sup>31</sup>P-NMR

A mixture of 47.2 mg (0.1 mmol)  $PtCl_2(PhCN)_2$  and 52.4 mg (0.2 mmol) of  $PPh_3$ in 10 ml of toluene was stirred under argon in a Schlenk-tube until a white precipitate separated. Then 0.4 mmol of methyl methacrylate and 0.8 mmol of  $Et_3SiH$  were added and the mixture was heated at 110 °C. The complex dissolved within a few min. The mixture was then heated under argon atmosphere or in presence of added oxygen. After 2 h the mixture was concentrated in vacuum to ca. 0.5 ml and 1 ml of toluene- $d_8$  was added.

#### Characterization of the products

1-Methoxy-2-methyl-1-triphenylsiloxy-prop-1-ene (4a, R = Ph)

<sup>1</sup>H NMR (CDCl<sub>3</sub>): 1.46 (s, 6H, (CH<sub>3</sub>)<sub>2</sub>C=); 3.05 (s, 3H, OCH<sub>3</sub>); 7.35 (m, 15H,  $Si(C_6H_5)_3$ ).

### Methyl 2-methyl-3-triphenylsilyl-propionate (2a, R = Ph)

<sup>1</sup>H NMR (CDCl<sub>3</sub>): 1.03 (d, J = 7.2 Hz, 3H, CH<sub>3</sub>CH); 1.37 (dd, J = 6.8, 15 Hz, 1H, SiCH<sub>a</sub>H<sub>b</sub>CH); 1.83 (dd, J = 7, 15 Hz, 1H, SiCH<sub>a</sub>H<sub>b</sub>CH); 2.62 (m, 1H, CH); 3.17 (s, 3H, OCH<sub>3</sub>); 7.35 (m, 15H, Si(C<sub>6</sub>H<sub>5</sub>)<sub>3</sub>).

# Methyl 2-methyl-3-dimethylhydrosilyl-propionate (2a, $R_3 = Me_2H$ )

<sup>1</sup>H NMR (CDCl<sub>3</sub>): 0.4 (m, 6H, Si(CH<sub>3</sub>)<sub>2</sub>); 1.05 (m, 2H, SiCH<sub>2</sub>CH); 1.17 (d, J = 7 Hz, 3H, CH<sub>3</sub>); 2.67 (sx, J = 7 Hz, 1H, CH); 3.55 (m, 1H, SiH), 3.6 (s, 3H, OCH<sub>3</sub>). <sup>13</sup>C NMR (CDCl<sub>3</sub>): 2.34 (Si(CH<sub>3</sub>)<sub>2</sub>); 20.39 (SiCH<sub>2</sub>CH); 23.82 (CH<sub>3</sub>); 35.04 (CH); 51.66 (OCH<sub>3</sub>); 177.13 (COOCH<sub>3</sub>). MS: m/z (rel. intensity): 145 (80); 129 (110); 89 (1000); 75 (320); 70 (950); 59 (550); 42 (320).

# Methyl 2-methyl-2-dimethylhydrosilyl-propionate ( $3a, R_3 = Me_2H$ )

<sup>1</sup>H NMR (CDCl<sub>3</sub>): 0.4 (m, 6H, Si(CH<sub>3</sub>)<sub>2</sub>); 1.16 (s, 6H, (CH<sub>3</sub>)<sub>2</sub>C); 3.55 (m, 1H, SiH); 3.57 (s, 3H, OCH<sub>3</sub>). <sup>13</sup>C NMR (CDCl<sub>3</sub>): 2.34 (Si(CH<sub>3</sub>)<sub>2</sub>); 18.96 (SiCCO); 21.16 (C(CH<sub>3</sub>)<sub>2</sub>); 51.40 (OCH<sub>3</sub>); 177.10 (COOCH<sub>3</sub>).

### 1-Methoxy-2-methyl-1-dimethylhydrosiloxy-prop-1-ene (4a, $R_3 = Me_2H$ )

<sup>1</sup>H NMR (CDCl<sub>3</sub>): 0.42 (m, 6H, Si(CH<sub>3</sub>)<sub>2</sub>); 1.15 (s, 3H, CH<sub>3</sub>C=); 1.22 (s, 3H, CH<sub>3</sub>C=); 3.55 (m, 1H, SiH); 3.60 (s, 3H, OCH<sub>3</sub>). <sup>13</sup>C NMR (CDCl<sub>3</sub>): 2.34 (Si(CH<sub>3</sub>)<sub>2</sub>); 16.07 (CH<sub>3</sub>C=); 16.77 (CH<sub>3</sub>C=); 57.32 (OCH<sub>3</sub>); 92.90 ((CH<sub>3</sub>)<sub>2</sub>C=C); 148.46 (=C(OCH<sub>3</sub>)OSi).

### 1-Methoxy-2-methyl-1-dimethylchlorosiloxy-prop-1-ene (4a, $R_3 = Me_2Cl$ )

<sup>1</sup>H NMR (CDCl<sub>3</sub>): 0.55 (s, 6H, Si(CH<sub>3</sub>)<sub>2</sub>); 1.48 (s, 3H, CH<sub>3</sub>C=); 1.58 (s, 3H, CH<sub>3</sub>C=); 3.45 (s, 3H, OCH<sub>3</sub>). <sup>13</sup>C NMR (CDCl<sub>3</sub>): 2.36 (Si(CH<sub>3</sub>)<sub>2</sub>); 16.08 (CH<sub>3</sub>C=); 16.78 (CH<sub>3</sub>C=); 57.34 (OCH<sub>3</sub>); 92.90 ((CH<sub>3</sub>)<sub>2</sub>C=C); 148.52 (=C(OCH<sub>3</sub>)OSi). MS: m/z (rel. intensity): 194 (200); 109 (100); 93 (450); 70 (1000); 55 (180).

### Methyl 2-methyl-3-trichlorosilyl-propionate (2a, R = Cl)

<sup>1</sup>H NMR (CDCl<sub>3</sub>): 1.30 (d, J = 7 Hz, 3H, CH<sub>3</sub>CH); 1.53 (dd, J = 7.2, 16 Hz, 1H, SiCH<sub>a</sub>H<sub>b</sub>CH); 1.95 (dd, J = 7, 16 Hz, 1H, SiCH<sub>a</sub>H<sub>b</sub>CH); 2.82 (m, 1H, CH); 3.65 (s, 3H, OCH<sub>3</sub>). <sup>13</sup>C NMR (CDCl<sub>3</sub>): 19.55 (CH<sub>3</sub>CH); 28.49 (SiCH<sub>2</sub>CH); 34.36 (CH<sub>3</sub>CH); 52.07 (OCH<sub>3</sub>); 175.48 (COOCH<sub>3</sub>).

### Methyl 3-triethylsilyl-propionate (2b)

<sup>1</sup>H NMR (CDCl<sub>3</sub>): 0.65 (m, 6H, Si(CH<sub>2</sub>CH<sub>3</sub>)<sub>3</sub>; 0.95 (m, 9H, Si(CH<sub>2</sub>CH<sub>3</sub>)<sub>3</sub>); 1.25 (t, J = 7.5 Hz, 2H, SiCH<sub>2</sub>CH<sub>2</sub>); 2.32 (t, J = 7.5 Hz, 2H, SiCH<sub>2</sub>CH<sub>2</sub>); 3.70 (s, 3H, OCH<sub>3</sub>). MS: m/z (rel. intensity): 173 (1000); 117 (780); 89 (400).

### Methyl 2-triethylsilyl-propionate (3b)

<sup>1</sup>H NMR (CDCl<sub>3</sub>): 0.65 (m, 6H, Si(CH<sub>2</sub>CH<sub>3</sub>)<sub>3</sub>); 0.95 (m, 9H, Si(CH<sub>2</sub>CH<sub>3</sub>)<sub>3</sub>); 1.0 (m, 1H, CH); 1.51 (d, J = 6.8 Hz, 3H, CH<sub>3</sub>CH); 3.57 (s, 3H, OCH<sub>3</sub>). MS: m/z (rel. intensity): 202 (180); 173 (230); 159 (820); 117 (830); 103 (1000); 89 (530); 75 (710).

#### Methyl 3-triethylsilyl-acrylate (7b)

MS: m/z (rel. intensity): 171 (950); 143 (1000); 115 (230); 89 (100); 59 (160).

#### Dimethyl (triethylsilylmethyl)-succinate (2d)

<sup>1</sup>H NMR (CDCl<sub>3</sub>): 0.53 (m, 6H, Si( $CH_2CH_3$ )<sub>3</sub>); 0.90 (m, 9H, Si( $CH_2CH_3$ )<sub>3</sub>); 1.2 (m, 2H, SiC $H_2CH$ ); 2.68 (m, 3H,  $CH_2CHCH_2$ ); 3.68 (s, 3H,  $OCH_3$ ); 3.75 (s, 3H,  $OCH_3$ ). <sup>13</sup>C NMR (CDCl<sub>3</sub>): 3.35 (Si( $CH_2CH_3$ )<sub>3</sub>); 7.27 (Si( $CH_2CH_3$ )<sub>3</sub>); 14.76 (Si $CH_2CH$ ); 37.26 (CH); 39.26 (CH $CH_2CO$ ); 51.63 (OCH<sub>3</sub>); 172.21 (COOCH<sub>3</sub>); 176.35 (COOCH<sub>3</sub>). MS: m/z (rel. intensity): 245 (900); 215 (150); 149 (390); 117 (1000); 89 (530); 87 (250); 69 (210); 59 (300).

### 1-(Cyclohex-3-enyl)-2-triethylsilyl-ethane (9c)

<sup>1</sup>H NMR (CDCl<sub>3</sub>): 0.57 (m, 6H, Si(CH<sub>2</sub>CH<sub>3</sub>)<sub>3</sub>); 0.95 (m, 9H, Si(CH<sub>2</sub>CH<sub>3</sub>)<sub>3</sub>); 1.1–2.5 (m, 11H, (CH<sub>2</sub>)<sub>5</sub>, CH); 5.70 (br. s, 2H, CH=CH). MS: m/z (rel. intensity): 195 (1000); 167 (750); 115 (350); 87 (920); 59 (310).

#### 1-(Cyclohex-3-enyl)-2-triethylsilyl-ethylene (12c)

MS: m/z (rel. intensity) 193 (1000); 167 (420); 137 (190); 87 (250); 59 (220).

### 1-(Pyrrolidin-2-on-1-yl)-2-triethylsilyl-ethane (9e)

<sup>1</sup>H NMR (CDCl<sub>3</sub>): 0.6 (m, 6H, Si( $CH_2CH_3$ )<sub>3</sub>); 0.85 (m, 11H,  $CH_2Si(CH_2CH_3)_3$ ); 2.05 (m, 4H, COC $H_2CH_2$ ); 3.25 (m, 4H,  $CH_2NCH_2$ ). <sup>13</sup>C NMR (CDCl<sub>3</sub>): 1.0 (Si( $CH_2CH_3$ )<sub>3</sub>); 5.02 (Si( $CH_2CH_3$ )<sub>3</sub>); 7.98 (CH<sub>2</sub>Si); 15.56 (CH<sub>2</sub> $CH_2CH_2$ ); 28.91 (COC $H_2$ ); 35.98 (NC $H_2CH_2Si$ ); 43.75 (NC $H_2CH_2CH_2$ ); 171.26 (CO).

### 1-(Pyrrolidin-2-on-1-yl)-1-triethylsilyl-ethane (10e)

<sup>1</sup>H NMR (CDCl<sub>3</sub>): 0.6 (m, 6H, Si( $CH_2CH_3$ )<sub>3</sub>); 0.85 (m, 9H, Si( $CH_2CH_3$ )<sub>3</sub>; 1.12 (d, J = 7.2 Hz, 3H, CH<sub>3</sub>); 1.95 (m, 2H, CH<sub>2</sub>CH<sub>2</sub>CH<sub>2</sub>); 2.22 (m, 2H, COCH<sub>2</sub>); 3.27 (m, 2H, NCH<sub>2</sub>CH<sub>2</sub>); 3.78 (q, J = 7.2 Hz, 1H, CH).

#### References

- 1 R. Skoda-Földes, L. Kollár and B. Heil, J. Organomet. Chem., 366 (1989) 275.
- 2 I. Ojima and M. Kumagai, J. Organomet. Chem., 111 (1976) 43.
- 3 Y. Kiso, M. Kumada, K. Maeda, K. Sumitani and K. Tamao, J. Organomet. Chem., 50 (1973) 311.
- 4 N. Slougui and G. Rousseau, Synth. Commun., 17 (1) (1987) 1.
- 5 A. Albinati, W.R. Caseri and P.S. Pregosin, Organometallics, 6 (1987) 788.
- 6 A. Onopchenko, E.T. Sabourin and D.L. Beach, J. Org. Chem., 48 (1983) 5101.
- 7 F.R. Hartley, Organomet. Chem. Rev. A, 6 (1970) 119.
- 8 L. Malatesta and C. Cariello, J. Chem. Soc., (1958) 2323.
- 9 J. Chatt, R. Mason and D.W. Meek, J. Am. Chem. Soc., 97 (1975) 3826.